







hi-flow 1L & 2L

CONDENSATE REMOVAL PUMP

Proven reliability and performance. The evolution of this world class tank pump means it's more engineer focused and even easier to install and maintain... when time is precious look no further.



288L/h max. flow



5m max. rec. head (flow rate 10L/h)



- Easy access tank
- Twist & click non return outlet barb
- Built-in spirit level

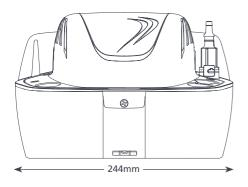


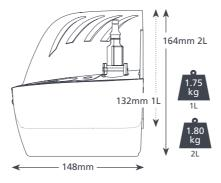
SUITABILITY

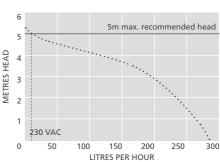












HI-FLOW	11 & 21	SPECIE	CATIONS
I II-I LOVV	IL X ZI	. JI LCII I	CALIDIAS

HI-FLOW 1L & 2L SPECIFICATIONS			
Max. flow	288L/h @ 0 head		
Max. rec. head	5m		
Tank capacity	1L & 2L		
Sound level@1m	55dB(A)		
Power supply	230 VAC, 0.6A, 50Hz		
Rated	Non continuous		
Class	I appliance		
Max. output	384kW / 1.3m Btu/h		
Max. water temp	40°C / 104°F		
Inlet/outlet	x3 25mm in, 6-10mm out		
IP Protection	IP20		
Safety switch	3.0A Normally closed		
Thermal protection	✓		

HI-FLOW 1L & 2L OPTIONS Hi-flow 1L Hi-flow 2L

Hi-flow white 1L Hi-flow white 2L

FP2096/2 FP2122/2 FP2551 FP2552

SUGGESTED XTRA ACCESSORIES

Part No.

FP2011

FP2038

AX5110

Description Tank pump connector 16mm-21mm Tube To Soil Stack Adaptor Vinyl Tube Braided

1/4" (6mm)

For more installation accessories take a look at our Aspen Xtra range

IN THE BOX

Hi-flow 1L or 2L pump • 2m Plug & play power cable • Fixing kit • Install manual

Download manual at aspenpumps.com

View install video at aspenpumps.com



Fully potted

Self priming





n/a

n/a





